

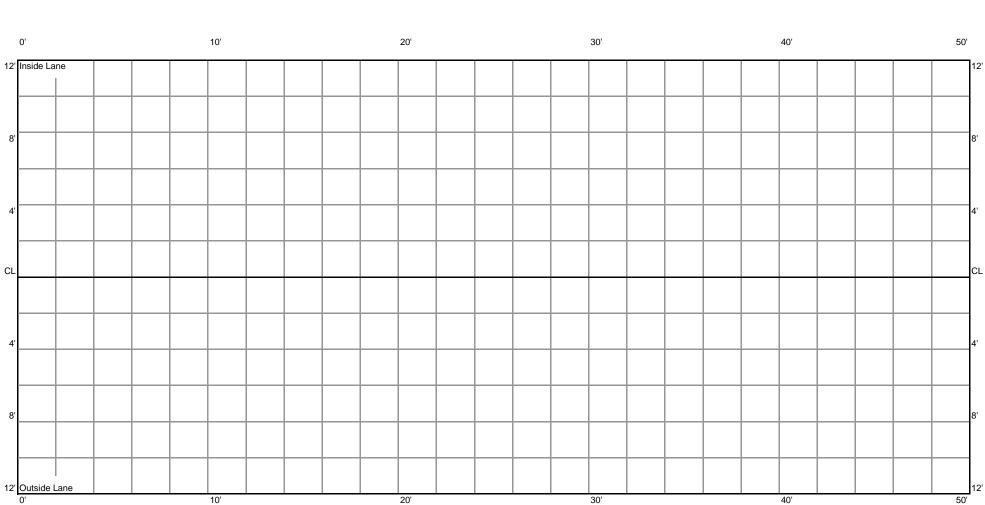
CELL 27 0 - 50 ft

File LV07



175+80 0' 10' 20' 30' 40' 50' 12' Inside Lane 12' 8' 8' 4' 4' CL CL 4' 4' 8' 8' 12' Outside Lane 0' 12' 30' 40' 10' 20' 50'

176+30

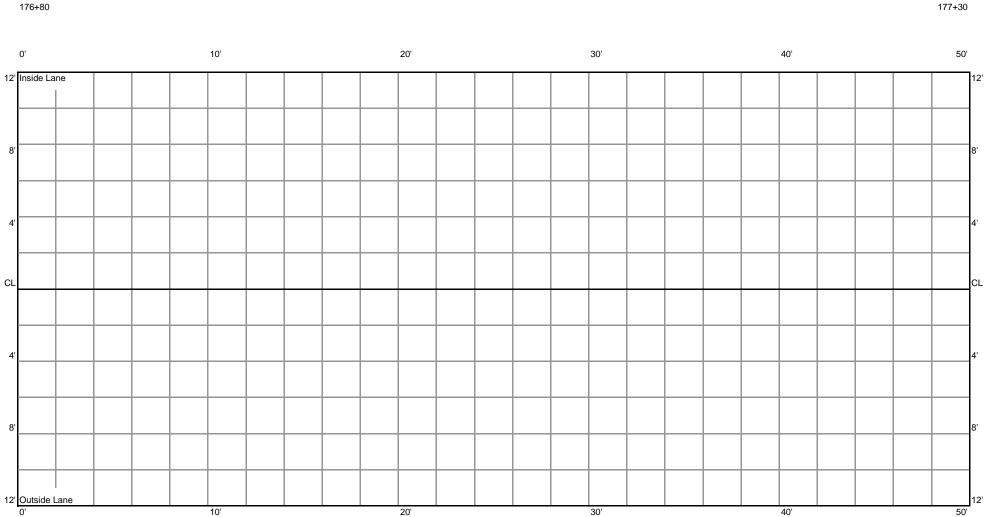


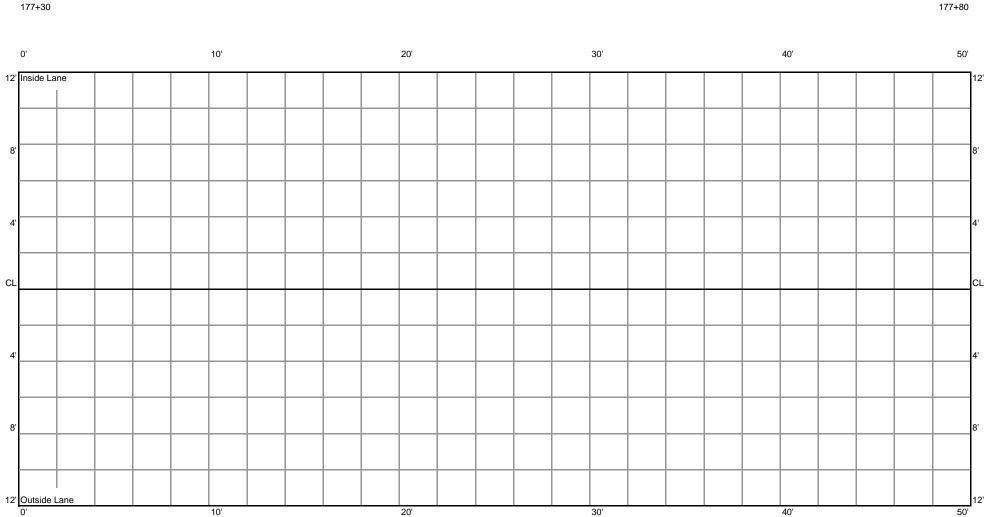
CELL 27 100 - 150 ft

176+30

176+80





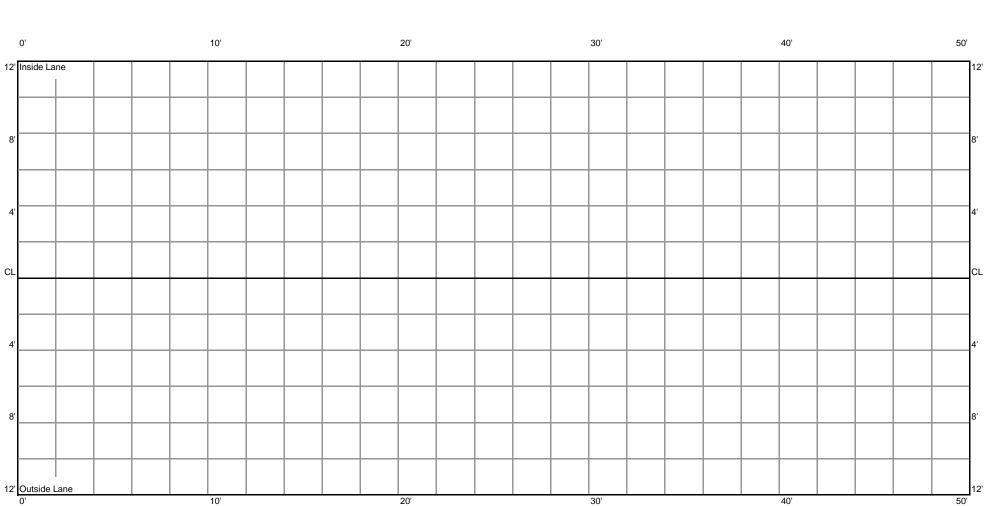


177+30

CELL 27 200 - 250 ft



177+80)													178+30	
0'			10'			20'			30'			40'		50'	1
12' Inside L	ane														12'
8'															8'
4'															4'
CL														<u> </u>	CL
														<u> </u>	-
4'								 			 			<u> </u>	4'
														 <u> </u>	я
8'															8'
12' <u>Outside</u> 0'	e Lane		10'			20'			30'			40'		50'	12'



178+30

CELL 27 300 - 350 ft



	178+80																					179+30	
	0' 10'						20'		30'						40'					50'			
12'	Inside La	ine																					12'
8'																							8'
4'																							4'
4																							4
CL																							CL
4'																							4'
8'																							8'
12'	Outside I 0'	Lane				10'			20'				30'					40'				50'	12'



179+30															179+80	1
0'			10'			20'			30'			40'			50'	1
12' Inside Lane																12'
											 			 		-
8'											 			 		8'
											 			 		-
4'											 					4'
CL											 			 		CL
4'											 			 		4'
8'																8'
0							 				 			 		-
12' Outside Lane																10
0'	e		10'	1		20'			30'			40'	1		50'	_ '2

CELL 27 450 - 500 ft

180+30 0' 20' 10' 30' 40' 50' 12' Inside Lane 12' 8' 8' 4' 4' CL CL 4' 4' 8' 8' 12' Outside Lane 0' 12' 10' 20' 30' 40' 50'

179+80